Quick Start Guide

For Changing Your Password in the EVV Mobile App

If you have forgotten your password, use the Forgot Password button in the app by following the instructions in the "Changing Your Password in the EVV Portal" Quick Start Guide. To change your password in the EVV Mobile App, please follow these steps:

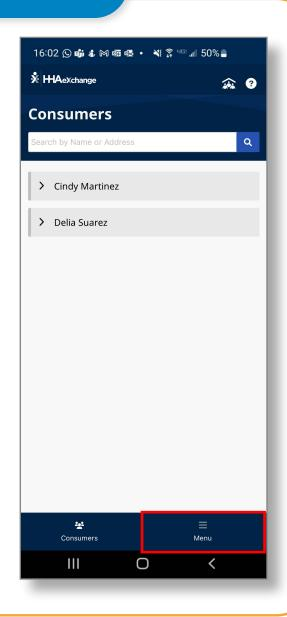
1 Step 1 - Login

Tap the icon to open the EVV Mobile App.



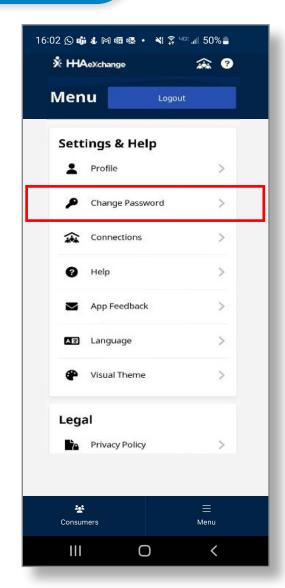
Then, log into the EVV Mobile App.

Select the **Menu** button on the bottom right corner of the screen.



2 Step 2 - Select Change Password

Select Change Password.

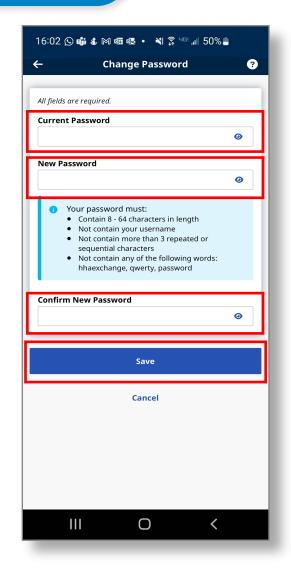


3 Step 3 - Set New Password

Type your **Current Password** in the Current Password box.

Then, type your **New Password** in both the New Password and **Confirm New Password** boxes.

Click Save.



You can now change your password in the EVV Mobile App.